US00D586079S

(12) United States Design Patent

Ellingson

(10) Patent No.: US D586,079 S
(45) Date of Patent: ** Feb. 10, 2009

(54) **SOCK DONNING TOOL**

(76) Inventor: **Clifford M. Ellingson**, 1020 Spring Creek Dr., Ripon, CA (US) 95366

(**) Term: **14 Years**

(21) Appl. No.: **29/294,057**

(22) Filed: **Dec. 19, 2007**

(51) **LOC (9) Cl.** **07-99**
(52) **U.S. Cl.** **D2/641**
(58) **Field of Classification Search** D2/641–642; 223/111–113, 118, 119; D8/394, 54
See application file for complete search history.

(56) **References Cited**

U.S. PATENT DOCUMENTS

1,224,846	A	*	5/1917	Brooks	223/119
D191,856	S	*	11/1961	Postich	D2/642
D333,075	S	*	2/1993	Incantalupo et al.	D8/51
5,513,783	A	*	5/1996	White	223/112
D440,739	S	*	4/2001	Hsu	D2/641
D498,998	S	*	11/2004	Paumen et al.	D8/54

* cited by examiner

Primary Examiner—Louis S Zarfas
Assistant Examiner—Kathleen M Sims
(74) *Attorney, Agent, or Firm*—Heisler & Associates

(57) **CLAIM**

The ornamental design for a sock donning tool, as shown and described.

DESCRIPTION

FIG. **1** is a perspective view of a sock donning tool;

FIG. **2** is a top plan view of the invention;

FIG. **3** is a left side view of the invention, the right side view being a mirror image;

FIG. **4** is a front elevation view of the invention;

FIG. **5** is a rear elevation view of the invention;

FIG. **6** is a bottom plan view of the invention; and,

FIG. **7** is a perspective view of the invention in use.

The broken lines in FIG. **7** are for purposes of illustration only and form no part of the claimed design.

1 Claim, 2 Drawing Sheets

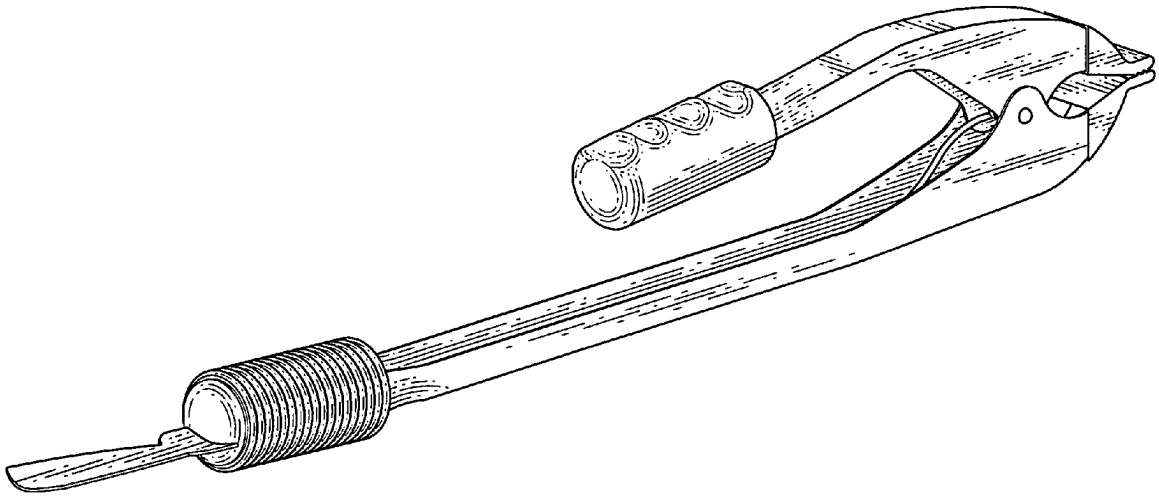

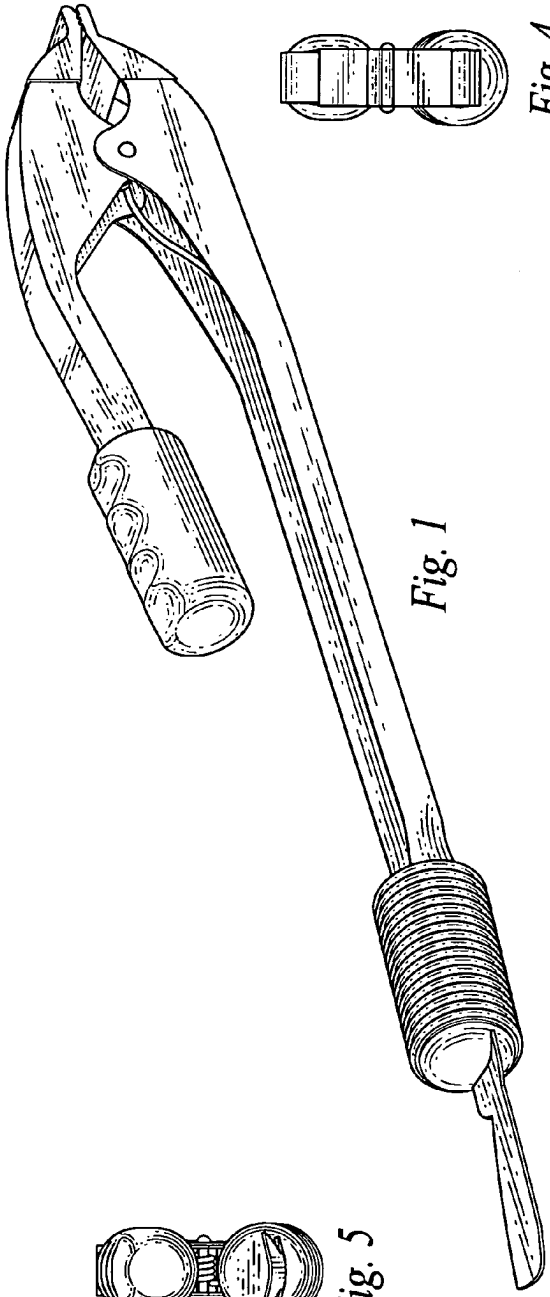

Fig. 1

Fig. 4

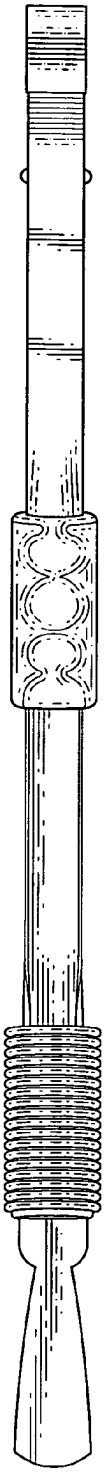

Fig. 2

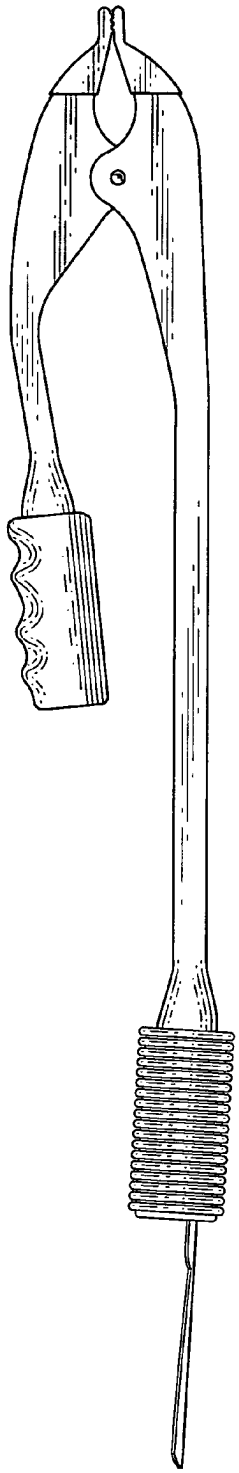

Fig. 3

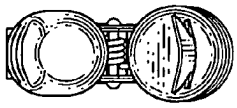

Fig. 5

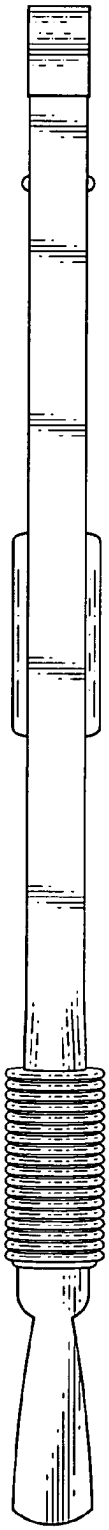

Fig. 6

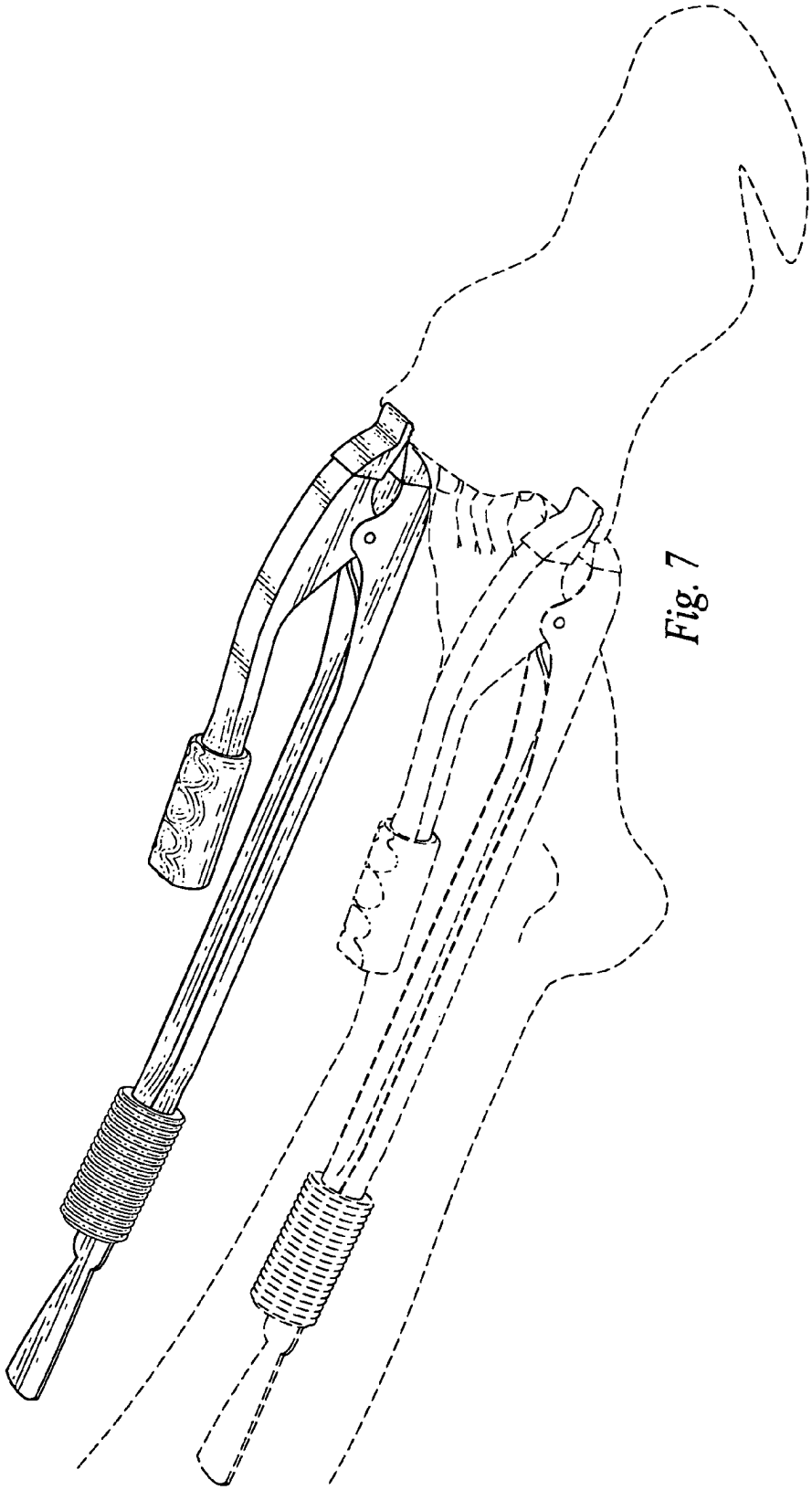

Fig. 7